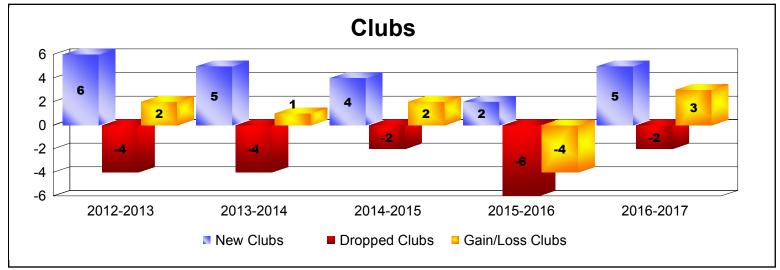
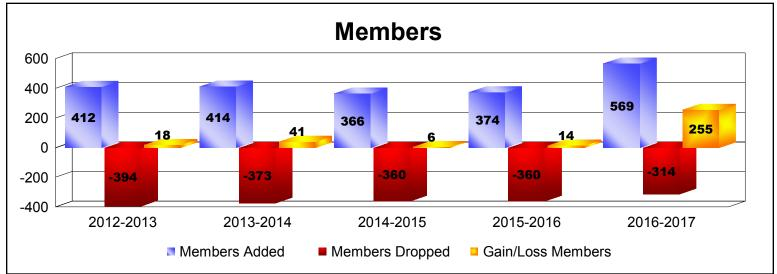
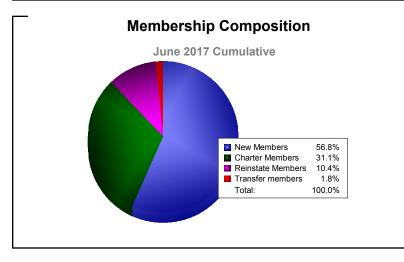
District 318 C

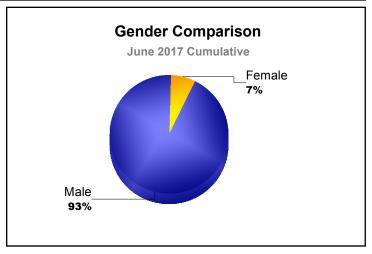
As of June 2017 Cumulative

Year	New Clubs	Dropped Clubs	Gain/ Loss Clubs	New Members	Charter Members	Reinstate Members	Transfer Members	Total Member Added	Total Members Dropped	Gain/ Loss Members
2012-2013	6	-4	2	256	141	14	1	412	-394	18
2013-2014	5	-4	1	249	154	5	6	414	-373	41
2014-2015	4	-2	2	220	124	16	6	366	-360	6
2015-2016	2	-6	-4	247	110	12	5	374	-360	14
2016-2017	5	-2	3	323	177	59	10	569	-314	255
Average	4	-4	1	259	141	21	6	427	-360	67









MBR0065 Page 1 of 1 7/21/2017 12:51:27PM